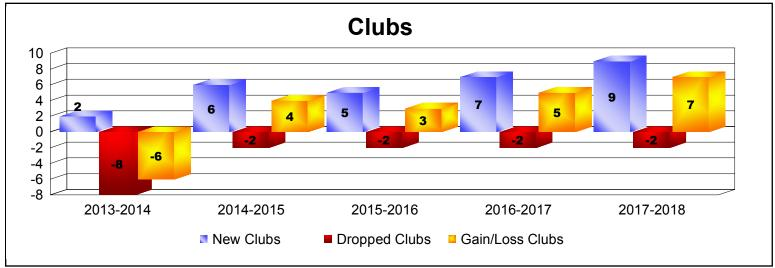
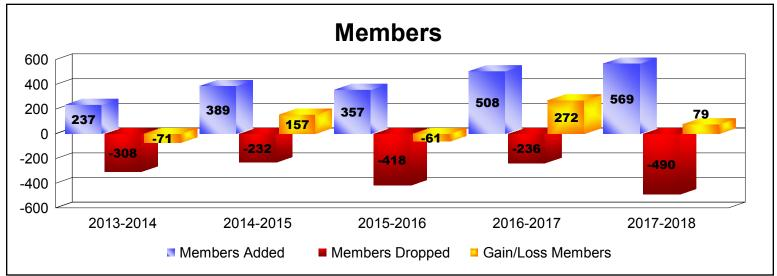
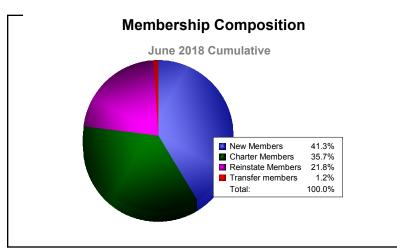
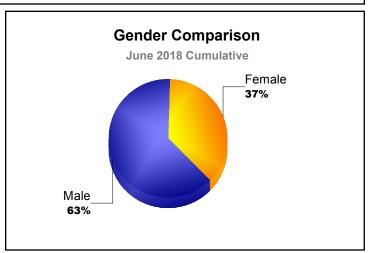
District 322C5 As of June 2018 Cumulative

Year	New Clubs	Dropped Clubs	Gain/ Loss Clubs	New Members	Charter Members	Reinstate Members	Transfer Members	Total Member Added	Total Members Dropped	Gain/ Loss Members
2013-2014	2	-8	-6	165	46	24	2	237	-308	-71
2014-2015	6	-2	4	208	137	15	29	389	-232	157
2015-2016	5	-2	3	137	129	68	23	357	-418	-61
2016-2017	7	-2	5	276	215	12	5	508	-236	272
2017-2018	9	-2	7	235	203	124	7	569	-490	79
Average	6	-3	3	204	146	49	13	412	-337	75









MBR0065 Page 1 of 1 8/27/2018 9:25:03AM